together



Gender Pay Gap Report 2023





Introduction.

together.

"At Together we aspire to be a diverse and inclusive environment where our colleagues are able to achieve their ambitions."

Kevin Fisher.Group People Director.



As Together employed more than 250 colleagues on 5th April 2022, we are required to publish gender pay gap information:

- Mean and median gender pay gap
- Mean and median gender bonus gap
- Proportion of female and male employees who received bonus
- Proportion of female and male
 employees in each of the pay quartiles

Gender pay gap reporting is a great prompt for organisations, including Together, to better understand their position, benchmark where they are and create change where it is appropriate.

We recognise that it will take time to embed sustainable change and that there are no quick fixes. Diversity and inclusion continues to be prioritised by the leadership team at Together and we remain committed to gaining a deeper insight, to help us improve and reduce the gap over time.





44% Female

56% Male



of our leadership population was female as at 5th April 2022

What is the gender pay gap?



Gender Pay vs Equal Pay.

The gender **pay gap** is a measure of the difference in earnings of female and male employees across an organisation. The gender pay gap is not the same as equal pay.

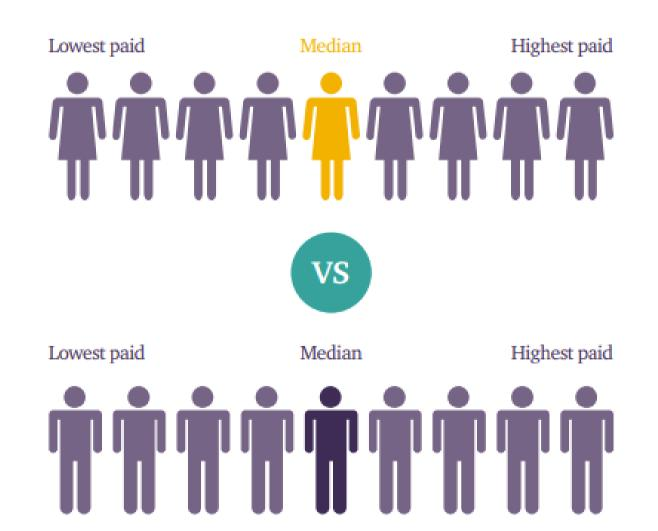
Equal pay relates to men and women being paid equally. This is a legal requirement in the UK under the Equal Pay Act and an important matter of principle that Together is committed to and abides by.

Mean vs Median figure reporting.

We are required to report both the mean and median figures for the report. These metrics are complementary and illustrate different aspects on the distribution of pay across an organisation.

Median calculation.


The median figure is the middle of a range where the earnings of relevant employees are listed in order. The median gender pay gap is then derived by the difference in the median female and male earnings.



Mean calculation.

The mean is calculated by adding the earnings data of relevant employees, then dividing that figure by the number of employees involved. The mean gender pay gap is then derived by the difference between the mean female and male earnings.


Sum of hourly rate of pay for female employees.



Total number of female employees.



Sum of hourly rate of pay for male employees.



Total number of male employees.

Key data.

The data we report.

The mean and median gender pay gap is based on hourly rates of pay as at 5th April 2022. Hourly rates are not only based on basic salary but include other earnings in the pay period.

The mean and median gender bonus gap considers bonus pay received in the twelve months leading up to 5th April 2022. Bonus pay could include annual bonus, monthly bonus, long service awards and more.

The proportion of female and male employees who received bonus pay in the twelve months leading up to the snapshot date of 5th April 2022.

The proportion of female and male employees in each of the pay quartiles when we divide our workforce into four equal parts.

The results.	Mean	Median
Gender pay gap	35.9%	20.6%
Gender bonus gap	87.6%	23.7%
Proportion of	Female	Males Males
Receiving a bonus	68.6%	65.2%
In the upper pay quartile	29%	71%
In the upper middle pay quartile	41%	59%
In the lower middle pay quartile	49%	51%
In the lower pay quartile	54%	46%

Declaration.

I can confirm that the information reported is accurate and meets the requirements of the Equality Act in 2010 (Gender Pay Gap Information) Regulations 2017.

Kevin Fisher. Group People Director.

Key data.



The data we report.

Our gender pay gap is largely driven by the structure of our workforce as the make-up of our leadership team is predominantly male employees. At the time of producing the data, female employees accounted for 30% of the leadership team at Together however we aspire to improve and a number of actions are underway aimed at increasing opportunity and in turn reducing the gender pay gap.

Our reward structures are gender neutral by design; base salaries are benchmarked and bonuses are calculated as a percentage of base pay in line with individual employee performance each year. This ensures an equitable approach without gender bias.

Together is committed to growing and developing talent to ensure that everyone, regardless of gender, has the opportunity to thrive. Our Apprentice Scheme, Graduate Scheme and Learning Culture, among other initiatives, all play their part in allowing talent to prosper.

Our statement of D&I strategy

"Diversity and inclusion brings us Together. We value diversity of thinking, ideas, and background because common sense tells us it creates a more inclusive and dynamic environment allowing everyone to achieve their full potential."

Activity in support

We launched our Diversity & Inclusion strategy in 2021. There was much activity in this space during 2022 and 'Women in Leadership' is one of our 5 key strands under our D&I strategy.

In 2021 we became a signatory of the Women in Finance Charter and this is a pivotal part of our diversity and inclusion strategy. During 2021 we also appointed a colleague lead for Women in Leadership responsible for driving forward various initiatives in 2022 to date.



We completed our annual submission again in September 2022 and updated our Women in Finance Charter statement on our website. Whilst we did not meet our target of 33% of women in leadership roles by the end of 2022 we made good progress by increasing the number by 5 percentage points.

Our diversity has increased on the Executive team with the appointment of two female colleagues to the roles of Group Chief Compliance Officer and Group Chief Risk Officer. Our Group Chief Compliance Officer is also our new Chair of the D&I committee.

In addition we are building an internal pipeline giving opportunity to increase the number of women in leadership positions. Currently within the internal pipeline the majority of colleagues are female.